


Objectives of the 4-H Cloverbud Poultry Project

- 1. To gain experience caring for poultry.
- 2. To explore poultry breeds and feeds.
- 3. To participate in group activities within your 4-H club.

NOTE:

- © Cloverbud projects are for the child to explore and discover project areas.
- © Cloverbud projects are not to be judged or placed in any 4-H activity.
- © Cloverbuds will participate in poultry showmanship in the Cloverbud class.
- © The responsibility of animal ownership should not lie solely with the child, but with the parents also.
- © Safety of the child should be the primary concern of the Cloverbud project.



MSU Montcalm Extension 211 W. Main Street, P.O. Box 368 Stanton, Michigan 48888 http://msue.anr.msu.edu/county/info/montcalm Phone: (989) 831-7500 Fax: (989) 831-7515

Information on My Project Animal(s)

1. Your project bird(s) is/are:

_____ chicken

____ rooster

____ duck

_____ turkey

_____ other______

2. Number of 4-H meetings held:______.

Number I attended: ______.

Draw a Picture of Your Bird

1		

Project Story

With the help of your leader, teen leader, parent or adult helper, answer the following questions about your project.

1. The most important thing I learned was:

2. Things I want to learn more about are:

About my Bird


With the help of your leader, teen leader, parent or adult helper, answer the following questions about your project.

1. Who or where did you get your bird from?

2. When do you take care of your bird?


3. What is the name of your bird?

Connect the Dots



Parts of a Chicken

Insert the correct letter to label the parts of a Chicken.




Use each word only once:

beak eye toes breast hock vent comb shanks wattles ear lobe shoulder

Chicken Maze

Complete the maze.



Circle What Your Bird Eats



Cereal



Hamburger



Chicken Feed

Circle What Your Bird Drinks



Soda



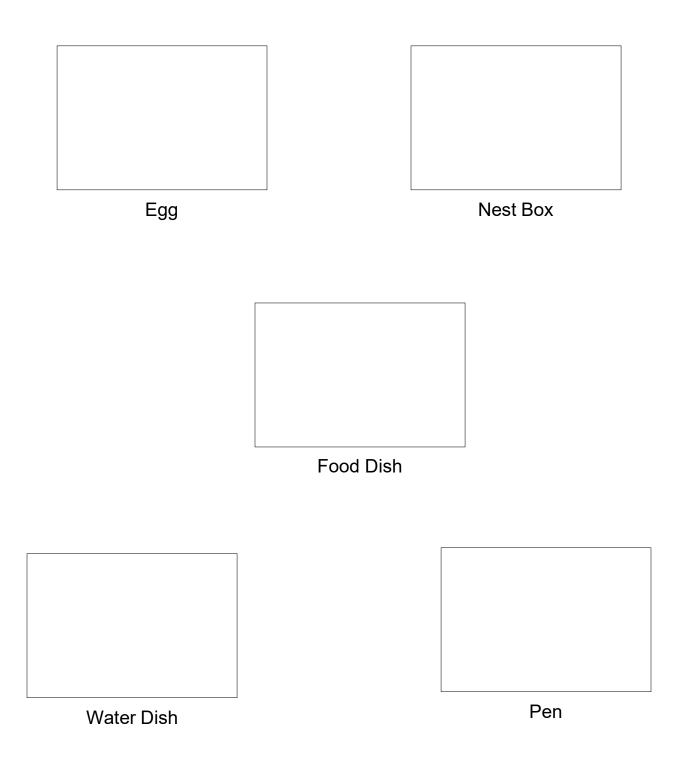
Water



Orange Juice

Things Associated with Birds

Draw a picture of each of the following items.





A photo of your project animal is to be attached to thispage. This picture must include a picture of you and your bird.